## NEW GLOBAL ESTIMATES OF CHILD MARRIAGE

unicef

for every child

Data & Analytics Section, Division of Data, Research and Policy

15 March 2018

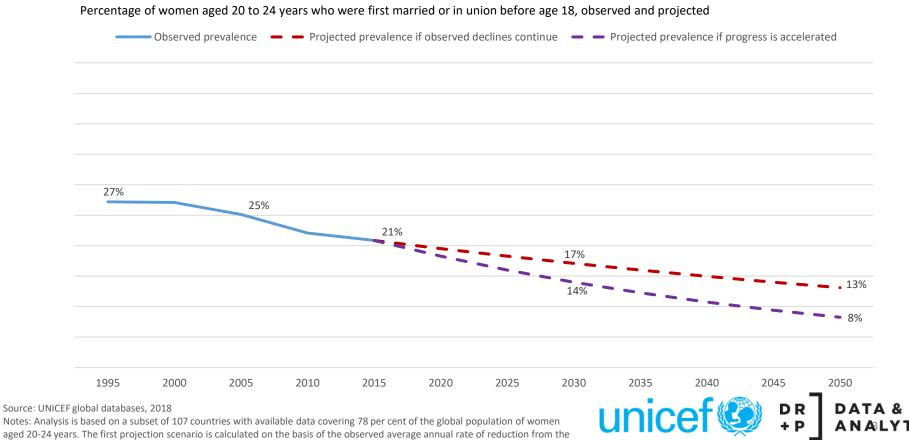


#### 01. GLOBAL OVERVIEW

New data confirm that the practice of child marriage has **continued to decline** around the world, with accelerated progress in the last 10 years

Progress is **insufficient** to meet the ambitious target of elimination, as set forth in the SDGs

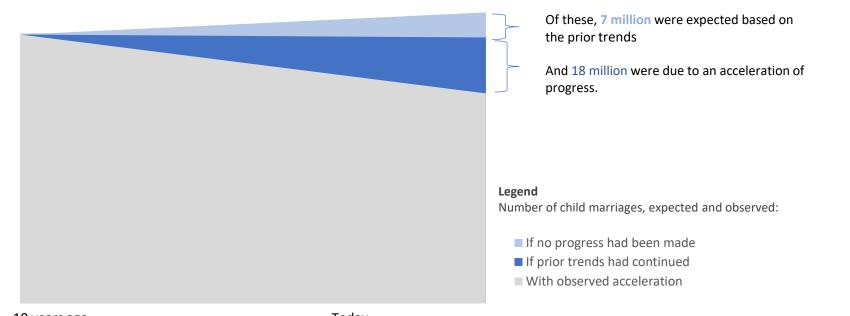
### Child marriage has continued to decline around the world



past 20 years (red dotted line). The second scenario assumes a doubling in this rate of reduction (purple dotted line).

ICS

#### 25 million child marriages have been averted in the past decade



10 years ago

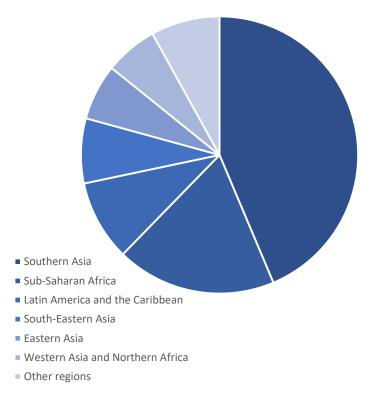
Today

Source: UNICEF global databases, 2018

Notes: Analysis is based on a subset of 107 countries with available data covering 78 per cent of the global population of women.

Unicef DR DR ANALYTICS

Global distribution of girls and women married before age 18, by region, 2017



unicef

DR DATA & +P ANALY

## The global number of child brides is now estimated at **650 million**

**12 million:** Number of girls married in childhood each year, according to the latest prevalence and population figures.

5

Source: UNICEF global databases, 2018

Notes: Analysis is based on a subset of 107 countries with available data covering 78 per cent of the global population of women.

# Substantial acceleration is needed in order to meet the Sustainable Development Goal target 5.3

Observed over past 25 years Average annual rate of reduction (%) 0.7 Observed over past 10 years 1.9 Required for elimination by 2030 23

Rate of reduction in child marriage, observed and required

Source: UNICEF global databases, 2018

Notes: Analysis is based on a subset of 107 countries with available data covering 78 per cent of the global population of women. For statistical purposes, elimination is defined as a prevalence of one per cent or lower.

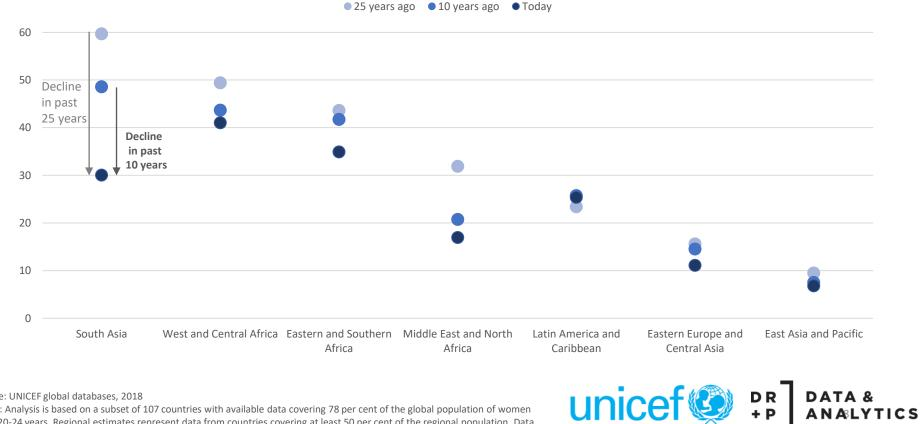
Unicef OR ANALYTICS

### 02. Regional trends

Global progress has been driven by reductions in **South Asia**.

Distinct trends in the practice of child marriage are evident across geographic regions, though **variation** exists within regions and even within countries.





Percentage of women aged 20 to 24 years who were first married or in union before age 18, by region

#### Source: UNICEF global databases, 2018

Notes: Analysis is based on a subset of 107 countries with available data covering 78 per cent of the global population of women aged 20-24 years. Regional estimates represent data from countries covering at least 50 per cent of the regional population. Data coverage was insufficient to calculate regional estimates for North America and Western Europe.

#### 8

**Sub-Saharan Africa** is now home to the highest prevalence of child marriage, and over the past decade has seen only modest declines.

In addition to the slow progress, the sharply increasing population means that with each passing year **the number of child brides could grow**.

# Rest of the World of child marriage of global burden Regional share 1990 Today

DR

DATA &

LYTICS

Sub-Saharan Africa South Asia

unicef

Source: UNICEF global databases, 2018

Notes: Analysis is based on a subset of 107 countries with available data covering 78 per cent of the global population of women. Values in the chart refer to the most recently married cohort of child brides at the two points in time.



### **THANK YOU!**

Claudia Cappa ccappa@unicef.org Data & Analytics Section, Division of Data, Research and Policy



for every child